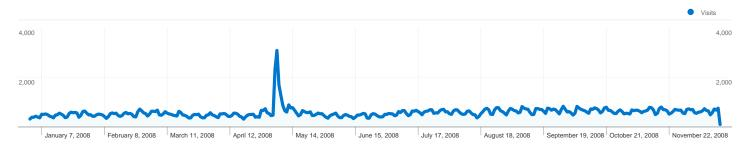
$\begin{tabular}{ll} instruct 1. cit. cornell. edu/courses/ee 476/Final Projects/\\ \begin{tabular}{ll} Dashboard \end{tabular}$

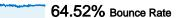


Site Usage



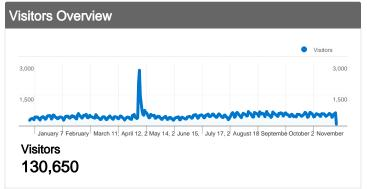
__ 510,919 Pageviews

2.49 Pages/Visit



₩ 00:04:47 Avg. Time on Site

63.10% % New Visits



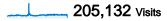


Traffic Sources Overview	
	Referring Sites 81,722.00 (39.84%)
	■ Direct Traffic 66,143.00 (32.24%)
	■ Search Engines 57,124.00 (27.85%)
	■ Other 143 (0.07%)

Content Overview					
Pages	Pageviews	% Pageviews			
/courses/ee476/FinalProjects/	503,575	98.56%			
/Courses/ee476/FinalProjects/	5,261	1.03%			
/courses/eceprojectsland/STUD	242	0.05%			
/blank	127	0.02%			
/courses/ee476/FinalProjects/in	92	0.02%			



130,650 people visited this site



130,650 Absolute Unique Visitors

510,919 Pageviews

2.49 Average Pageviews

00:04:47 Time on Site

64.52% Bounce Rate

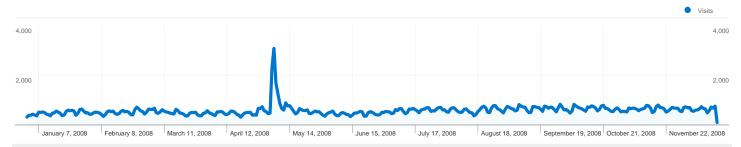
63.10% New Visits

Technical Profile

Browser	Visits	% visits	Connection Speed	Visits	% visits
Internet Explorer	112,150	54.67%	Unknown	118,003	57.53%
Firefox	70,284	34.26%	DSL	45,843	22.35%
Opera	16,452	8.02%	T1	18,301	8.92%
Safari	2,388	1.16%	Cable	15,445	7.53%
Chrome	1,862	0.91%	Dialup	7,136	3.48%

instruct1.cit.cornell.edu/courses/ee476/FinalProjects/ **Traffic Sources Overview**

Comparing to: Site

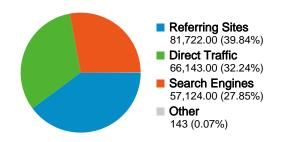


All traffic sources sent a total of 205,132 visits



39.84% Referring Sites

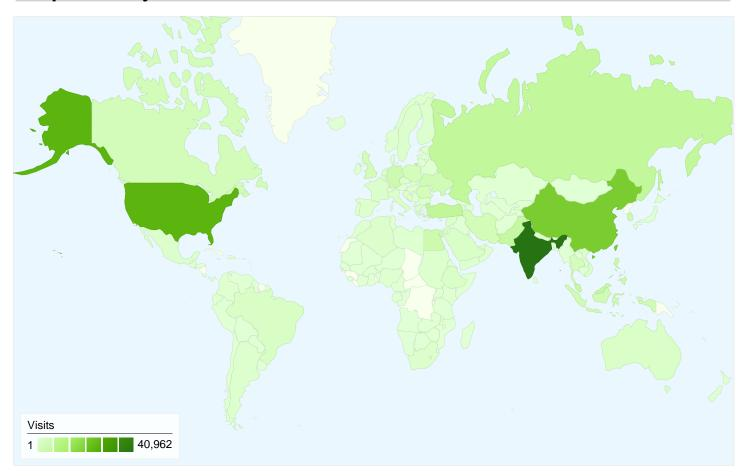
27.85% Search Engines



Top Traffic Sources

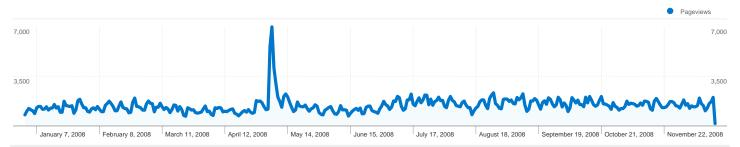
Sources	Visits	% visits
(direct) ((none))	66,148	32.24%
google (organic)	51,974	25.34%
bothack.wordpress.com	8,816	4.30%
kmitl.ac.th (referral)	6,207	3.03%
hackaday.com (referral)	5,011	2.44%

Keywords	Visits	% visits
microcontroller projects	6,349	11.11%
ece 476	2,737	4.79%
ece476	2,582	4.52%
final project	2,370	4.15%
ece projects	1,871	3.28%



205,132 visits came from 174 countries/territories

Site Usage						
Visits 205,132 % of Site Total: 100.00%	Pages/Visit 2.49 Site Avg: 2.49 (0.00%)	00:04:4 Site Avg:	e on Site 7 (0.00%)	% New Visits 63.26% Site Avg: 63.10% (0.25%)	Bounce 64.529 Site Avg: 64.529	
Country/Territory		Visits	Pages/Visit	Avg. Time on Site	% New Visits	Bounce Rate
India		40,962	2.78	00:06:33	65.77%	57.01%
United States		25,513	2.49	00:04:04	63.81%	63.71%
China		20,655	2.13	00:03:43	56.01%	67.79%
Turkey		7,331	2.48	00:03:34	66.91%	65.38%
Russia		6,861	1.65	00:01:59	57.53%	81.37%
Pakistan		6,036	2.25	00:04:37	70.29%	67.03%
Malaysia		6,014	3.25	00:07:40	60.82%	55.45%
South Korea		4,769	3.96	00:04:57	60.05%	51.29%
Philippines		4,722	3.86	00:09:43	69.10%	50.23%
Egypt		4,589	2.22	00:04:41	69.78%	66.81%



Pages on this site were viewed a total of 510,919 times

510,919 Pageviews

205,297 Unique Views

64.52% Bounce Rate

Top Content

Pages	Pageviews	% Pageviews
/courses/ee476/FinalProjects/	503,575	98.56%
/Courses/ee476/FinalProjects/	5,261	1.03%
/courses/eceprojectsland/STUDENTPROJ/energyIndex.html	242	0.05%
/blank	127	0.02%
/courses/ee476/FinalProjects/indexPicture2.html	92	0.02%